

April 2014

BC556 / BC557 / BC558 / BC559 / BC560 PNP Epitaxial Silicon Transistor

Features

· Switching and Amplifier

• High-Voltage: BC556, V_{CEO} = -65 V

• Low-Noise: BC559, BC560

• Complement to BC546, BC547, BC548, BC549, and BC550



Ordering Information

Part Number	Marking	Package	Packing Method	
BC556ABU	BC556A	TO-92 3L	Bulk	
BC556ATA	BC556A	TO-92 3L	Ammo	
BC556BTA	BC556B	TO-92 3L	Ammo	
BC556BTF	BC556B	TO-92 3L	Tape and Reel	
BC556BTFR	BC556B	TO-92 3L	Tape and Reel	
BC557ATA	BC557A	TO-92 3L	Ammo	
BC557BTA	BC557B	TO-92 3L	Ammo	
BC557BTF	BC557B	TO-92 3L	Tape and Reel	
BC558BTA	BC558B	TO-92 3L	Ammo	
BC559BTA	BC559B	TO-92 3L	Ammo	
BC559CTA	BC559C	TO-92 3L	Ammo	
BC560CTA	BC560C	TO-92 3L	Ammo	

1

Absolute Maximum Ratings

Stresses exceeding the absolute maximum ratings may damage the device. The device may not function or be operable above the recommended operating conditions and stressing the parts to these levels is not recommended. In addition, extended exposure to stresses above the recommended operating conditions may affect device reliability. The absolute maximum ratings are stress ratings only. Values are at $T_A = 25^{\circ}\text{C}$ unless otherwise noted.

Symbol	Parameter		Value	Unit
		BC556	-80	
V_{CBO}	Collector-Base Voltage	BC557 / BC560	-50	V
		BC558 / BC559	-30	
		BC556	-65	
V _{CEO} Collector-Em	Collector-Emitter Voltage	BC557 / BC560	-45	V
		BC558 / BC559	-30	
V _{EBO}	Emitter-Base Voltage		-5	V
I _C	Collector Current (DC)		-100	mA
P _C	Collector Power Dissipation		500	mW
TJ	Junction Temperature		150	°C
T _{STG}	Storage Temperature Range		-65 to +150	°C

Electrical Characteristics

Values are at $T_A = 25$ °C unless otherwise noted.

Symbol		Parameter	Conditions	Min.	Тур.	Max.	Unit
I _{CBO}	Collector Cut-Off Current		$V_{CB} = -30 \text{ V}, I_{E} = 0$			-15	nA
h _{FE}	DC Current Gain		$V_{CE} = -5 \text{ V}, I_{C} = -2 \text{ mA}$	110		800	
\/ (cat)	Collector-Emitter Saturation		$I_C = -10 \text{ mA}, I_B = -0.5 \text{ mA}$		-90	-300	m\/
v _{CE} (sat)	V _{CE} (sat) Voltage		$I_C = -100 \text{ mA}, I_B = -5 \text{ mA}$		-250	-650	mV
V (act) Callector		-Base Saturation Voltage	$I_C = -10 \text{ mA}, I_B = -0.5 \text{ mA}$		-700		m\/
V _{BE} (sat)	Collector	-base Saturation voltage	$I_C = -100 \text{ mA}, I_B = -5 \text{ mA}$		-900		mV
\/ (on)	V _{RF} (on) Base-Emitter On Voltage		$V_{CE} = -5 \text{ V}, I_{C} = -2 \text{ mA}$	-600	-660	-750	mV
V _{BE} (on) Base-Emitter	iller On vollage	V _{CE} = -5 V, I _C = -10 mA			-800		
f _T	Current Gain Bandwidth Product		$V_{CE} = -5 \text{ V, } I_{C} = -10 \text{ mA,}$ f = 10 MHz		150		MHz
C _{ob}	Output Capacitance		$V_{CB} = -10 \text{ V}, I_{E} = 0, f = 1 \text{ MHz}$			6	pF
	BC556 / BC557 / BC558	$V_{CE} = -5 \text{ V}, I_{C} = -200 \mu\text{A},$		2	10		
NE	NF Noise Figure	BC559 / BC560	$f = 1 \text{ kHz}, R_G = 2 \text{ k}\Omega$		1	4	dB
INF		Figure BC559	$V_{CE} = -5 \text{ V}, I_{C} = -200 \mu\text{A},$		1.2	4.0	ub
	BC560	$R_G = 2 \text{ k}\Omega$, f = 30 to 15000 MHz		1.2	2.0		

h_{FE} Classification

Classification	А	В	С	
h _{FE} 110 ~ 220		200 ~ 450	420 ~ 800	

Typical Performance Characteristics

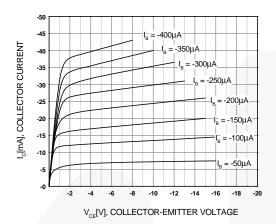


Figure 1. Static Characteristic

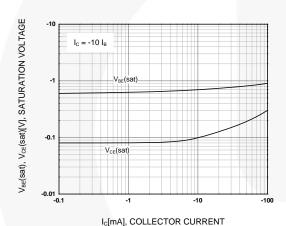


Figure 3. Base-Emitter Saturation Voltage and Collector-Emitter Saturation Voltage

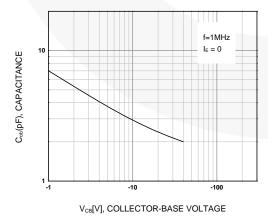


Figure 5. Collector Output Capacitance

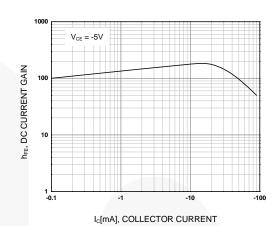


Figure 2. DC Current Gain

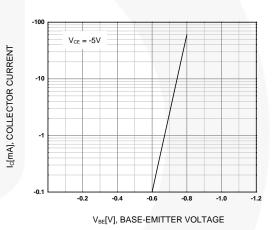


Figure 4. Base-Emitter On Voltage

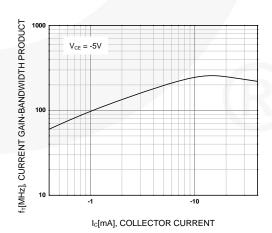


Figure 6. Current Gain Bandwidth Product

Physical Dimensions

TO-92 (Bulk)

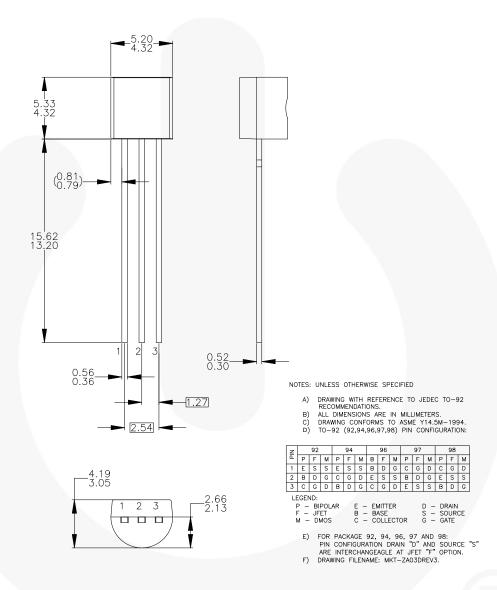


Figure 7. 3-LEAD, TO92, JEDEC TO-92 COMPLIANT STRAIGHT LEAD CONFIGURATION (OLD TO92AM3)

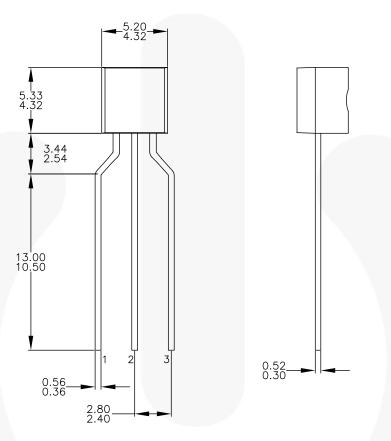
Package drawings are provided as a service to customers considering Fairchild components. Drawings may change in any manner without notice. Please note the revision and/or date on the drawing and contact a Fairchild Semiconductor representative to verify or obtain the most recent revision. Package specifications do not expand the terms of Fairchild's worldwide terms and conditions, specifically the warranty therein, which covers Fairchild products.

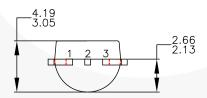
Always visit Fairchild Semiconductor's online packaging area for the most recent package drawings: http://www.fairchildsemi.com/dwg/ZA/ZA03D.pdf.

For current tape and reel specifications, visit Fairchild Semiconductor's online packaging area: http://www.fairchildsemi.com/packing_dwg/PKG-ZA03D_BK.pdf.

Physical Dimensions (Continued)

TO-92 (Ammo, Tape and Reel)





NOTES: UNLESS OTHERWISE SPECIFIED

- DRAWING CONFORMS TO JEDEC MS—013, VARIATION AC.
 ALL DIMENSIONS ARE IN MILLIMETERS. DRAWING CONFORMS TO ASME Y14.5M—2009. DRAWING FILENAME: MKT—ZAO3FREV3. FAIRCHILD SEMICONDUCTOR.

Figure 8. 3-LEAD, TO92, MOLDED 0.200 IN LINE SPACING LEAD FORM (J61Z OPTION)

Package drawings are provided as a service to customers considering Fairchild components. Drawings may change in any manner without notice. Please note the revision and/or date on the drawing and contact a Fairchild Semiconductor representative to verify or obtain the most recent revision. Package specifications do not expand the terms of Fairchild's worldwide terms and conditions, specifically the warranty therein, which covers Fairchild products.

Always visit Fairchild Semiconductor's online packaging area for the most recent package drawings: http://www.fairchildsemi.com/dwg/ZA/ZA03F.pdf.

For current tape and reel specifications, visit Fairchild Semiconductor's online packaging area: http://www.fairchildsemi.com/packing_dwg/PKG-ZA03F_BK.pdf.





TRADEMARKS

The following includes registered and unregistered trademarks and service marks, owned by Fairchild Semiconductor and/or its global subsidiaries, and is not intended to be an exhaustive list of all such trademarks.

CTL™ GTO™
Current Transfer Logic™ IntelliMAX™
DEUXPEED® ISOPLANAR™

Dual Cool™ Making Small Speakers Sound Louder

EcoSPARK® and Better™

EfficientMax™ MegaBuck™

ESBC™ MICROCOUPLER™

MicroFET™

MicroPak™

Fairchild®
Fairchild Semiconductor®
FACT Quiet Series™
FACT®
FAST®
FastvCore™
FastvCore™
FETBench™

FAIRCHILD MIGROPAL2™
MillerDrive™
MotionMax™
mWSaver®
OptoHITM
OPTOLOGIC®
OPTOPLANAR®

PowerTrench[®] PowerXS™

Programmable Active Droop™

QFET[®] QS™ Quiet Series™ RapidConfigure™

Saving our world, 1mW/W/kW at a time™

SignalWise™ SmartMax™ SMART START™

Solutions for Your Success™

SPM®
STEALTH™
SuperFET®
SuperSOT™-3
SuperSOT™-6
SuperSOT™-8
SupreMOS®
SyncFET™
Sync-Lock™

SYSTEM
GENERAL®

TinyBoost®
TinyBuck®
TinyLogic®
TinyPOPTO™
TinyPOWer™
TinyPWM™
TinyPWM™
TinyPWire™
TranSiC™
TriSaut Detect™
TRUECURRENT®*
µSerDes™

ScrDes® UHC® Ultra FRFET™ UniFET™ VCX™ VisualMax™ VoltagePlus™ XS™ 仙童™

DISCLAIMER

FAIRCHILD SEMICONDUCTOR RESERVES THE RIGHT TO MAKE CHANGES WITHOUT FURTHER NOTICE TO ANY PRODUCTS HEREIN TO IMPROVE RELIABILITY, FUNCTION, OR DESIGN. FAIRCHILD DOES NOT ASSUME ANY LIABILITY ARISING OUT OF THE APPLICATION OR USE OF ANY PRODUCT OR CIRCUIT DESCRIBED HEREIN, NEITHER DOES IT CONVEY ANY LICENSE UNDER ITS PATENT RIGHTS, NOR THE RIGHTS OF OTHERS. THESE SPECIFICATIONS DO NOT EXPAND THE TERMS OF FAIRCHILD'S WORLDWIDE TERMS AND CONDITIONS, SPECIFICALLY THE WARRANTY THEREIN, WHICH COVERS THESE PRODUCTS.

LIFE SUPPORT POLICY

FAIRCHILD'S PRODUCTS ARE NOT AUTHORIZED FOR USE AS CRITICAL COMPONENTS IN LIFE SUPPORT DEVICES OR SYSTEMS WITHOUT THE EXPRESS WRITTEN APPROVAL OF FAIRCHILD SEMICONDUCTOR CORPORATION.

As used herein:

- Life support devices or systems are devices or systems which, (a) are intended for surgical implant into the body or (b) support or sustain life, and (c) whose failure to perform when properly used in accordance with instructions for use provided in the labeling, can be reasonably expected to result in a significant injury of the user.
- A critical component in any component of a life support, device, or system whose failure to perform can be reasonably expected to cause the failure of the life support device or system, or to affect its safety or effectiveness.

ANTI-COUNTERFEITING POLICY

Fairchild Semiconductor Corporation's Anti-Counterfeiting Policy. Fairchild's Anti-Counterfeiting Policy is also stated on our external website, www.fairchildsemi.com, under Sales Support.

Counterfeiting of semiconductor parts is a growing problem in the industry. All manufacturers of semiconductor products are experiencing counterfeiting of their parts. Customers who inadvertently purchase counterfeit parts experience many problems such as loss of brand reputation, substandard performance, failed applications, and increased cost of production and manufacturing delays. Fairchild is taking strong measures to protect ourselves and our customers from the proliferation of counterfeit parts. Fairchild strongly encourages customers to purchase Fairchild parts either directly from Fairchild or from Authorized Fairchild Distributors who are listed by country on our web page cited above. Products customers buy either from Fairchild directly or from Authorized Fairchild Distributors are genuine parts, have full traceability, meet Fairchild's quality standards for handling and storage and provide access to Fairchild's full range of up-to-date technical and product information. Fairchild and our Authorized Distributors will stand behind all warranties and will appropriately address any warranty issues that may arise. Fairchild will not provide any warranty coverage or other assistance for parts bought from Unauthorized Sources. Fairchild is committed to combat this global problem and encourage our customers to do their part in stopping this practice by buying direct or from authorized distributors.

PRODUCT STATUS DEFINITIONS

Definition of Terms

Datasheet Identification	Product Status	Definition
Advance Information	Formative / In Design	Datasheet contains the design specifications for product development. Specifications may change in any manner without notice.
Preliminary	First Production	Datasheet contains preliminary data; supplementary data will be published at a later date. Fairchild Semiconductor reserves the right to make changes at any time without notice to improve design.
No Identification Needed	Full Production	Datasheet contains final specifications. Fairchild Semiconductor reserves the right to make changes at any time without notice to improve the design.
Obsolete	Not In Production	Datasheet contains specifications on a product that is discontinued by Fairchild Semiconductor. The datasheet is for reference information only.

Rev. I68

^{*} Trademarks of System General Corporation, used under license by Fairchild Semiconductor.