
# Arduino XBee/Bluetooth Bee USB Adapter

Contents			
[hide]			
1 Introduction			
2 Feature			
3 Application Ideas			
4 Cautions			
5 Schematic			
6 Specification			
7 Pin definition and Rating			
8 Mechanic Dimensions			
9 Usage			
• 9.1 Hardware Installation			
o 9.2 Programming			
o 9.3 Example			
10 Bill of Materials (BOM) /parts list			
11 FAQ			
12 Support			
13 Version Tracker			
14 Bug Tracker			
15 Additional Idea			
16 Resources			
17 How to buy			
18 See Also			
19 Licensing			
20 External Links			

## Introduction

Bee Adapter is a compact USB to serial adapter equipped with BEE (20pin 2.0mm) sockets. With integrated FT232RL IC, It can be used for programming or communicating with board which basic Arduino but without USB interface, like Sniffer Nano. On the other hand, you may connect your PC to various wireless applications via the BEE compatible modules.

The adapter also support XBee module interface.



### Feature

- 3.3V and 5V dual power output
- 3.3V and 5V IO compatible
- USB 2.0 protocol
- BitBang mode ready
- Easily connected to a PC via mini USB cable
- XBee-setting support software X-CTU

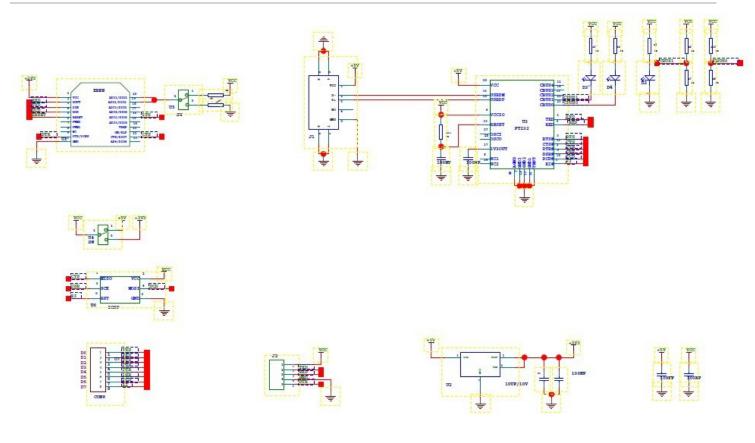
## **Application Ideas**

- USB Adapter for XBee BTBee.
- USB to Serial adapter for communicating with TTL/CMOS level Serial devices.
- Programmer for Arduino boards without USB interface, like Sniffer Nano.
- Programmer for micro-controllers / CPLDs using ISP(in-circuit-serial-programming).
- 3.3V / 5V power source for a breadboard MCU applications

### Cautions

 When you used Bee Adapter V1.0 as a programer, make sure your target power supply voltage then set the 3.3V/5V switch correctly. Both power supply voltage and IO level will be changed.

## Schematic

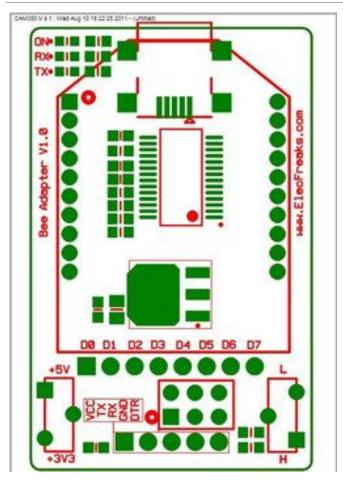


# Specification

Microprocessor	FT232RL	
PCB size	3.0cm x 4.7cm	
Power supply	3.3V and 5V DC	
Interface	Mini-B USB, 2.54mm pitch pin header	
Adapter socket	XBee compatible 2.0mm pitch female pin header	
Connectivity	USB	
Communication Protocol	UART, Bit Bang I/O, SPI	

## Pin definition and Rating

## **Mechanic Dimensions**




## Usage

**Bee Adapter V1.0** is commonly used as USB to Serial Port (COM port) interface. This kind of configuration can be used to communicate with a MCU serial port or to program a MCU which support UART based ISP.

You can even use it to be a BreadBoard Power adapter 3.3V/5v by switch and also has UART Port for which could be used for debug or other purposes...

The UART Pin order is : VCC , TX , RX , GND



## Version Tracker

Revision	Descriptions	Release
Bee Adapt V1.0	Initial public release	Aug 10, 2011

## Resources

- [1]FTDI FT232RL product Page
- Inttp://www.ftdichip.com/Drivers/VCP.htm FTDI Virtual COM Port (VCP) drivers
- FTDI D2XX drivers
- FTDI Bit-Bang mode application note

#### **Open Source Drivers**

- libFTDI
- libUSB

#### Other Sources of FT232RL application information

- Hackaday Introduction to bit-bang mode
- FT232R JTAG implementation with OpenOCD
- FT232R SPI Bitbang Mode example
- Flashing Arduino with FT232R bitbang mode